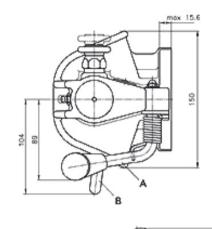
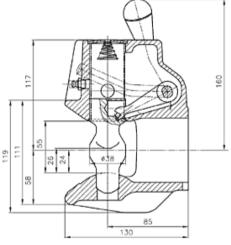
## Series RO243







## **Versions available**

Order no.	A/B	Size	Hole pattern (mm)	Admissible D-value <sup>1</sup> (kN)	Admissible Dc-value <sup>1</sup> (kN)	Admissible static vertical load (kg)	Admissible V-value¹ (kN)	(kg)	e1 CE/94/20/cl. C50-X
243A3500	Α	135	120 × 55	30	30	350	12,0	4,4	00-0051

Also for industrial trucks (transport carts, fork lift trucks, etc.) with maximum total weight up to 5t and maximum towed load up to 20t (without vertical load only for inside-factory transport).



<sup>&</sup>lt;sup>1</sup> s. p. 14 <sup>2</sup> diagonal

## **Spare parts for Series RO243**

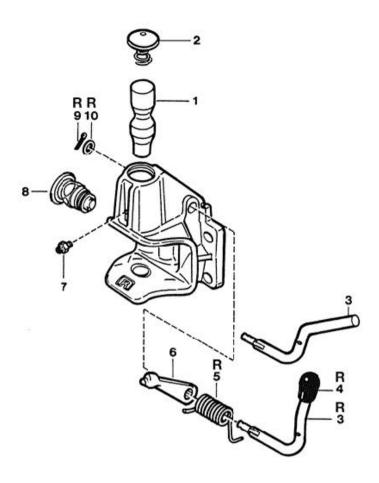


Fig.	Description	Remark	Part No.	Quantity
01	Coupling pin		R47026	1
02	Sealing cover		R67411	1
03	Hand lever	with 04, 09, 10 for vers. new A11, A12; old N, U	R70355	1
04	Сар		R25106	1
05	Locking spring	in 06		1
06	Repair set locking lever	03, 04, 05, 09, 10	R70927	1
07	Drive-in grease nipple A $10 \times 1$		R65018	1
08	Safety system		R70618	1
09	Split pin	in 03, 06		1
10	Washer	in 03, 06		1
	Type plate	on request		